ZANEEN_®

MAGIQ 4 CELL RECESSED

A35142-

/.00112					
base number	Color	Finishes	Reflector	Finish	_
	Temperature	(Diamond)	Options	Options	

1. To build a product code in our configurator select the specify button on the base model # product page

2. To build a manual product code on this datasheet choose from the options listed below in blue font and add the suffix to the base model #

GENERAL

Series: Magiq	
Subseries: Magiq 4 Ce	ll
Brand: Prolicht	
Division: Architectura	l
Mounting Type: Reces	ssed
Mounting Location: C	eiling
Subcategory: Downlig	ght
PHYSICAL	
Shape: Rectangle	
Length (mm): 145	
Length (in): 5 ¹¹ / ₁₆	
Width (mm): 45	
Width (in): 1 ³ / ₄	
Height (mm): 64	
Height (in): 2 ½	
Ceiling Thickness (mr	n): 10 / 12.5 / 15 / 25 / 30
Ceiling Thickness (in)	: 3/8 or 1/2 or 9/16 or 1 or 1 3/16
Min. Recessing Depth	(mm): 100
Min. Recessing Depth	(in): 3 ¹⁵ / ₁₆
Light Distribution: Do	wnlight
Weight (kg): 0.265	
Weight (lbs): 0.58	
	3KV / CWI / CRY / HAB / LAG / UFT / ITA / RUA / RUR / Γ / LOD / PUS / FRO / FUP / KIA / POP / BLS / SPG /
MEY / GOH / GUM / CH	IC / COM / ABZ / JAG / OBR / MOS / ROR
Holder Finish: WHI / B	JLK
Fixture Material: Alum	ninum Die Cast
Cut-out Measurement	ts: 138mm / 5 7/16" x 38mm / 1 1/2"
ELECTRICAL	
Lamp Type: LED (Zha	ga Standard)
Input Wattage (W): 14	.3
Total Output Wattage	e (W): 13.3
Dimming: Tri-Mode (N and 0-10V Dimming)	Non-Dimming and Phase Dimming (120Vac only)
Driver Included: No	
Driver Location: Remo	ote
Driver Type: Constant	: Current - Universal
Driver Class: Class 2	
Input Voltage (V): 120	- 277
Constant Current (MA	.): 1050
Upon Request: Lutror	1

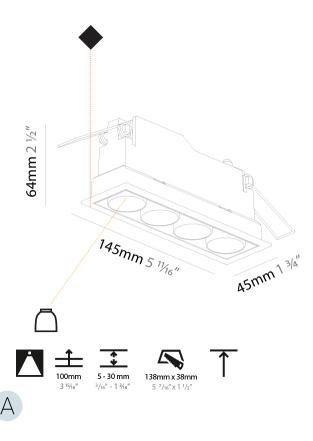
LED

Number of LEDs: 4	
Color Temperature (°K): 2700 / 3000 / 3500 / 4000	
Max. Delivered Lumen (lm): Max 781 / 843 / 860 / 878	
Nominal Lumen (lm): 880 / 954 / 970 / 990	
CRI: >90 CRI	
Lamp Life (hrs): 50000	
OPTICAL	
Reflector°: 8 / 14 / 34	

RATINGS AND CERTIFICATIONS

Certified By: CSA Certified to UL and CSA Standards IP rating: IP20

Zaneen Group Inc. © 2024, T 1800-388-3382, F 416-247-9319, www.zaneen.com



PRO IFCT

PROJECT		
TYPE		
SPECIFIER		
QUANTITY		
DATE		

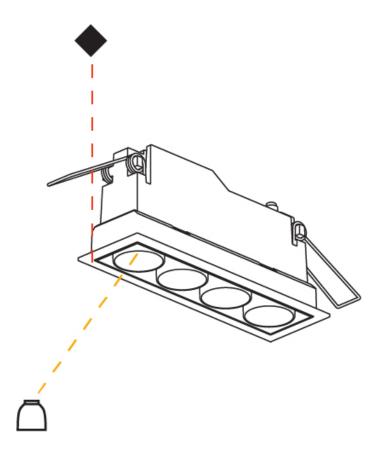
Page 1/6

Available for International specifications by adding 'INT' at the end of the existing Model #. For assistance on 'custom' specifications, contact zteam@zaneen.com.

MAGIQ 4 CELL RECESSED

A35142-

PROJECT			
ТҮРЕ			
SPECIFIER			
QUANTITY			
DATE			



Zaneen Group Inc. © 2024, T 1800-388-3382, F 416-247-9319, www.zaneen.com

Available for International specifications by adding 'INT' at the end of the existing Model #. For assistance on 'custom' specifications, contact zteam@zaneen.com.



MAGIQ 4 CELL TRIMLESS

A35498-

base number Color Finish Reflector Temperature Options Options

1.To build a product code in our configurator select the specify button on the base model # product page

2. To build a manual product code on this datasheet choose from the options listed below in blue font and add the suffix to the base model #

GENERAL

Subseries: Magiq 4 CellBrand: ProlichtDivision: ArchitecturalMounting Type: TrimlessMounting Location: CeilingSubcategory: DownlightPHYSICALShape: RectangleLength (mm): 135Length (in): $5 \frac{5}{16}$ Width (mm): 35Width (in): $1 \frac{3}{6}$ Height (mm): 65Height (in): $2 \frac{7}{16}$ Ceiling Thickness (mm): 12.5Ceiling Thickness (in): 1/2Min. Recessing Depth (mm): 100Min. Recessing Depth	Series: Magiq
Division: ArchitecturalMounting Type: TrimlessMounting Location: CeilingSubcategory: DownlightPHYSICALShape: RectangleLength (im): $5^{\frac{1}{7}_{16}}$ Width (mm): 135Length (in): $5^{\frac{1}{7}_{16}}$ Width (in): $1^{\frac{3}{6}}$ Height (in): $2^{\frac{1}{7}_{16}}$ Ceiling Thickness (mm): 12.5Ceiling Thickness (in): $1/2$ Min. Recessing Depth (in): $3^{\frac{15}{7}_{16}}$ Light Distribution: DownlightWeight (kg): 0.403Weight (kg): 0.89Fixture Finish: BLK / WHIFixture Material: Aluminum Die CastCut-out Measurements: $142mm / 5 9/16" \times 42mm / 1 5/8"$ Upon Request: Unique Ceiling ThicknessELECTRICALLamp Type: LED (Zhaga Standard)Input Wattage (W): 13.3Dimming: Tri-Mode (Non-Dimming and Phase Dimming (120Vac only)	Subseries: Magiq 4 Cell
Mounting Type: TrimlessMounting Location: CeilingSubcategory: DownlightPHYSICALShape: RectangleLength (im): 135Length (im): 5 $\frac{5}{16}$ Width (mm): 35Width (in): 1 $\frac{3}{6}$ Height (in): 2 $\frac{7}{16}$ Ceiling Thickness (mm): 12.5Ceiling Thickness (in): 1/2Min. Recessing Depth (in): 3 $\frac{15}{16}$ Light Distribution: DownlightWeight (kg): 0.403Weight (kg): 0.89Fixture Finish: BLK / WHIFixture Material: Aluminum Die CastCut-out Measurements: 142mm / 5 9/16" x 42mm / 1 5/8"Upon Request: Unique Ceiling ThicknessELECTRICALLamp Type: LED (Zhaga Standard)Input Wattage (W): 13.3Dimming: Tri-Mode (Non-Dimming and Phase Dimming (120Vac only)	Brand: Prolicht
Mounting Location: CeilingSubcategory: DownlightPHYSICALShape: RectangleLength (mm): 135Length (in): 5 $\frac{5}{46}$ Width (mm): 35Width (in): 1 $\frac{3}{6}$ Height (in): 2 $\frac{7}{46}$ Ceiling Thickness (mm): 12.5Ceiling Thickness (in): 1/2Min. Recessing Depth (in): 3 $\frac{15}{46}$ Light Distribution: DownlightWeight (kg): 0.403Weight (kg): 0.89Fixture Finish: BLK / WHIFixture Material: Aluminum Die CastCut-out Measurements: 142mm / 5 9/16" x 42mm / 1 5/8"Upon Request: Unique Ceiling ThicknessELECTRICALLamp Type: LED (Zhaga Standard)Input Wattage (W): 13.3Dimming: Tri-Mode (Non-Dimming and Phase Dimming (120Vac only)	Division: Architectural
Subcategory: DownlightPHYSICALShape: RectangleLength (mm): 135Length (in): 5 $\frac{5}{1_{16}}$ Width (mm): 35Width (in): 1 $\frac{3}{6}$ Height (in): 2 $\frac{7}{16}$ Ceiling Thickness (mm): 12.5Ceiling Thickness (in): 1/2Min. Recessing Depth (mm): 100Min. Recessing Depth (in): 3 $\frac{15}{16}$ Light Distribution: DownlightWeight (kg): 0.403Weight (kg): 0.89Fixture Finish: BLK / WHIFixture Material: Aluminum Die CastCut-out Measurements: 142mm / 5 9/16" x 42mm / 1 5/8"Upon Request: Unique Ceiling ThicknessELECTRICALLamp Type: LED (Zhaga Standard)Input Wattage (W): 13.3Dimming: Tri-Mode (Non-Dimming and Phase Dimming (120Vac only)	Mounting Type: Trimless
PHYSICALShape: RectangleLength (mm): 135Length (in): $5 \stackrel{\gamma_{16}}{\gamma_{16}}$ Width (mm): 35Width (in): $1 \stackrel{\gamma_6}{\gamma_6}$ Height (in): $2 \stackrel{\gamma_{16}}{\gamma_6}$ Ceiling Thickness (mm): 12.5Ceiling Thickness (in): $1/2$ Min. Recessing Depth (mm): 100Min. Recessing Depth (in): $3 \stackrel{15}{\gamma_{16}}$ Light Distribution: DownlightWeight (kg): 0.403Weight (kg): 0.89Fixture Finish: BLK / WHIFixture Material: Aluminum Die CastCut-out Measurements: $142mm / 5 9/16" \times 42mm / 1 5/8"$ Upon Request: Unique Ceiling Thickness ELECTRICAL Lamp Type: LED (Zhaga Standard)Input Wattage (W): 14.3Total Output Wattage (W): 13.3Dimming: Tri-Mode (Non-Dimming and Phase Dimming (120Vac only)	Mounting Location: Ceiling
Shape: RectangleLength (mm): 135Length (in): $5 \frac{5}{16}$ Width (mm): 35Width (in): $1\frac{3}{6}$ Height (mm): 65Height (in): $2\frac{5}{16}$ Ceiling Thickness (mm): 12.5Ceiling Thickness (in): 1/2Min. Recessing Depth (mm): 100Min. Recessing Depth (in): $3\frac{15}{16}$ Light Distribution: DownlightWeight (kg): 0.403Weight (kg): 0.403Weight (lbs): 0.89Fixture Finish: BLK / WHIFixture Material: Aluminum Die CastCut-out Measurements: $142mm / 59/16" \times 42mm / 15/8"$ Upon Request: Unique Ceiling Thickness ELECTRICAL Lamp Type: LED (Zhaga Standard)Input Wattage (W): 14.3Total Output Wattage (W): 13.3Dimming: Tri-Mode (Non-Dimming and Phase Dimming (120Vac only)	Subcategory: Downlight
Length (mm): 135Length (in): 5 $\frac{5}{4_{16}}$ Width (mm): 35Width (in): 1 $\frac{3}{6}$ Height (in): 2 $\frac{9}{4_{16}}$ Ceiling Thickness (mm): 12.5Ceiling Thickness (in): 1/2Min. Recessing Depth (mn): 100Min. Recessing Depth (in): 3 $\frac{15}{4_{16}}$ Light Distribution: DownlightWeight (kg): 0.403Weight (kg): 0.403Weight (lbs): 0.89Fixture Finish: BLK / WHIFixture Material: Aluminum Die CastCut-out Measurements: 142mm / 5 9/16" x 42mm / 1 5/8"Upon Request: Unique Ceiling Thickness ELECTRICAL Lamp Type: LED (Zhaga Standard)Input Wattage (W): 14.3Total Output Wattage (W): 13.3Dimming: Tri-Mode (Non-Dimming and Phase Dimming (120Vac only)	PHYSICAL
Length (in): 5 $\frac{5}{4_{16}}$ Width (mm): 35Width (in): 1 $\frac{3}{6}$ Height (in): 2 $\frac{9}{4_{16}}$ Ceiling Thickness (mm): 12.5Ceiling Thickness (in): 1/2Min. Recessing Depth (mn): 100Min. Recessing Depth (in): 3 $\frac{15}{4_{16}}$ Light Distribution: DownlightWeight (kg): 0.403Weight (kg): 0.403Weight (lbs): 0.89Fixture Finish: BLK / WHIFixture Material: Aluminum Die CastCut-out Measurements: 142mm / 5 9/16" x 42mm / 1 5/8"Upon Request: Unique Ceiling ThicknessELECTRICALLamp Type: LED (Zhaga Standard)Input Wattage (W): 14.3Total Output Wattage (W): 13.3Dimming: Tri-Mode (Non-Dimming and Phase Dimming (120Vac only)	Shape: Rectangle
Width (mm): 35Width (in): $1\frac{3}{6}$ Height (in): $2\frac{3}{46}$ Ceiling Thickness (mm): 12.5Ceiling Thickness (in): 1/2Min. Recessing Depth (in): $3\frac{15}{46}$ Light Distribution: DownlightWeight (kg): 0.403Weight (kg): 0.89Fixture Finish: BLK / WHIFixture Aterial: Aluminum Die CastCut-out Measurements: 142mm / 5 9/16" x 42mm / 1 5/8"Upon Request: Unique Ceiling ThicknessELECTRICALLamp Type: LED (Zhaga Standard)Input Wattage (W): 14.3Total Output Wattage (W): 13.3Dimming: Tri-Mode (Non-Dimming and Phase Dimming (120Vac only)	Length (mm): 135
Width (in): 1 $\frac{3}{6}$ Height (im): 2 $\frac{9}{16}$ Ceiling Thickness (mm): 12.5Ceiling Thickness (in): 1/2Min. Recessing Depth (mn): 100Min. Recessing Depth (in): 3 $\frac{15}{16}$ Light Distribution: DownlightWeight (kg): 0.403Weight (kg): 0.89Fixture Finish: BLK / WHIFixture Material: Aluminum Die CastCut-out Measurements: 142mm / 5 9/16" x 42mm / 1 5/8"Upon Request: Unique Ceiling Thickness ELECTRICAL Lamp Type: LED (Zhaga Standard)Input Wattage (W): 14.3Total Output Wattage (W): 13.3Dimming: Tri-Mode (Non-Dimming and Phase Dimming (120Vac only)	Length (in): $5\frac{1}{16}$
Height (mm): 65 Height (in): 2 %/16 Ceiling Thickness (mm): 12.5 Ceiling Thickness (in): 1/2 Min. Recessing Depth (mm): 100 Min. Recessing Depth (in): 3 ¹⁵ /16 Light Distribution: Downlight Weight (kg): 0.403 Weight (kg): 0.403 Weight (lbs): 0.89 Fixture Finish: BLK / WHI Fixture Material: Aluminum Die Cast Cut-out Measurements: 142mm / 5 9/16" x 42mm / 1 5/8" Upon Request: Unique Ceiling Thickness ELECTRICAL Lamp Type: LED (Zhaga Standard) Input Wattage (W): 14.3 Total Output Wattage (W): 13.3 Dimming: Tri-Mode (Non-Dimming and Phase Dimming (120Vac only)	Width (mm): 35
Interfact Section 12.5Ceiling Thickness (mm): 12.5Ceiling Thickness (in): 1/2Min. Recessing Depth (mm): 100Min. Recessing Depth (in): 3 ${}^{15}/_{16}$ Light Distribution: DownlightWeight (kg): 0.403Weight (kg): 0.403Weight (lbs): 0.89Fixture Finish: BLK / WHIFixture Material: Aluminum Die CastCut-out Measurements: 142mm / 5 9/16" x 42mm / 1 5/8"Upon Request: Unique Ceiling ThicknessELECTRICALLamp Type: LED (Zhaga Standard)Input Wattage (W): 14.3Total Output Wattage (W): 13.3Dimming: Tri-Mode (Non-Dimming and Phase Dimming (120Vac only)	Width (in): 1 ³ / ₈
Ceiling Thickness (mm): 12.5 Ceiling Thickness (in): 1/2 Min. Recessing Depth (mm): 100 Min. Recessing Depth (in): 3 ¹⁵ / ₁₆ Light Distribution: Downlight Weight (kg): 0.403 Weight (kg): 0.403 Fixture Finish: BLK / WHI Fixture Material: Aluminum Die Cast Cut-out Measurements: 142mm / 5 9/16" x 42mm / 1 5/8" Upon Request: Unique Ceiling Thickness ELECTRICAL Lamp Type: LED (Zhaga Standard) Input Wattage (W): 14.3 Total Output Wattage (W): 13.3 Dimming: Tri-Mode (Non-Dimming and Phase Dimming (120Vac only)	Height (mm): 65
Ceiling Thickness (in): 1/2 Min. Recessing Depth (mm): 100 Min. Recessing Depth (in): 3 ¹⁵ / ₁₆ Light Distribution: Downlight Weight (kg): 0.403 Weight (kg): 0.89 Fixture Finish: BLK / WHI Fixture Material: Aluminum Die Cast Cut-out Measurements: 142mm / 5 9/16" x 42mm / 1 5/8" Upon Request: Unique Ceiling Thickness ELECTRICAL Lamp Type: LED (Zhaga Standard) Input Wattage (W): 14.3 Total Output Wattage (W): 13.3 Dimming: Tri-Mode (Non-Dimming and Phase Dimming (120Vac only)	Height (in): 2 ⁹ / ₁₆
Min. Recessing Depth (mm): 100 Min. Recessing Depth (in): 3 ¹⁵ / ₁₆ Light Distribution: Downlight Weight (kg): 0.403 Weight (ls): 0.89 Fixture Finish: BLK / WHI Fixture Material: Aluminum Die Cast Cut-out Measurements: 142mm / 5 9/16" x 42mm / 1 5/8" Upon Request: Unique Ceiling Thickness ELECTRICAL Lamp Type: LED (Zhaga Standard) Input Wattage (W): 14.3 Total Output Wattage (W): 13.3 Dimming: Tri-Mode (Non-Dimming and Phase Dimming (120Vac only)	Ceiling Thickness (mm): 12.5
Min. Recessing Depth (in): 3 ¹⁵ / ₁₆ Light Distribution: Downlight Weight (kg): 0.403 Weight (lbs): 0.89 Fixture Finish: BLK / WHI Fixture Material: Aluminum Die Cast Cut-out Measurements: 142mm / 5 9/16" x 42mm / 1 5/8" Upon Request: Unique Ceiling Thickness ELECTRICAL Lamp Type: LED (Zhaga Standard) Input Wattage (W): 14.3 Total Output Wattage (W): 13.3 Dimming: Tri-Mode (Non-Dimming and Phase Dimming (120Vac only)	Ceiling Thickness (in): 1/2
Light Distribution: Downlight Weight (kg): 0.403 Weight (lbs): 0.89 Fixture Finish: BLK / WHI Fixture Material: Aluminum Die Cast Cut-out Measurements: 142mm / 5 9/16" x 42mm / 1 5/8" Upon Request: Unique Ceiling Thickness ELECTRICAL Lamp Type: LED (Zhaga Standard) Input Wattage (W): 14.3 Total Output Wattage (W): 13.3 Dimming: Tri-Mode (Non-Dimming and Phase Dimming (120Vac only)	Min. Recessing Depth (mm): 100
Weight (kg): 0.403 Weight (lbs): 0.89 Fixture Finish: BLK / WHI Fixture Material: Aluminum Die Cast Cut-out Measurements: 142mm / 5 9/16" x 42mm / 1 5/8" Upon Request: Unique Ceiling Thickness ELECTRICAL Lamp Type: LED (Zhaga Standard) Input Wattage (W): 14.3 Total Output Wattage (W): 13.3 Dimming: Tri-Mode (Non-Dimming and Phase Dimming (120Vac only)	Min. Recessing Depth (in): 3 ¹⁵ / ₁₆
Weight (lbs): 0.89 Fixture Finish: BLK / WHI Fixture Material: Aluminum Die Cast Cut-out Measurements: 142mm / 5 9/16" x 42mm / 1 5/8" Upon Request: Unique Ceiling Thickness ELECTRICAL Lamp Type: LED (Zhaga Standard) Input Wattage (W): 14.3 Total Output Wattage (W): 13.3 Dimming: Tri-Mode (Non-Dimming and Phase Dimming (120Vac only)	Light Distribution: Downlight
Fixture Finish: BLK / WHI Fixture Material: Aluminum Die Cast Cut-out Measurements: 142mm / 5 9/16" x 42mm / 1 5/8" Upon Request: Unique Ceiling Thickness ELECTRICAL Lamp Type: LED (Zhaga Standard) Input Wattage (W): 14.3 Total Output Wattage (W): 13.3 Dimming: Tri-Mode (Non-Dimming and Phase Dimming (120Vac only)	Weight (kg): 0.403
Fixture Material: Aluminum Die Cast Cut-out Measurements: 142mm / 5 9/16" x 42mm / 1 5/8" Upon Request: Unique Ceiling Thickness ELECTRICAL Lamp Type: LED (Zhaga Standard) Input Wattage (W): 14.3 Total Output Wattage (W): 13.3 Dimming: Tri-Mode (Non-Dimming and Phase Dimming (120Vac only)	Weight (lbs): 0.89
Cut-out Measurements: 142mm / 5 9/16" x 42mm / 1 5/8" Upon Request: Unique Ceiling Thickness ELECTRICAL Lamp Type: LED (Zhaga Standard) Input Wattage (W): 14.3 Total Output Wattage (W): 13.3 Dimming: Tri-Mode (Non-Dimming and Phase Dimming (120Vac only)	Fixture Finish: BLK / WHI
Upon Request: Unique Ceiling Thickness ELECTRICAL Lamp Type: LED (Zhaga Standard) Input Wattage (W): 14.3 Total Output Wattage (W): 13.3 Dimming: Tri-Mode (Non-Dimming and Phase Dimming (120Vac only)	Fixture Material: Aluminum Die Cast
ELECTRICAL Lamp Type: LED (Zhaga Standard) Input Wattage (W): 14.3 Total Output Wattage (W): 13.3 Dimming: Tri-Mode (Non-Dimming and Phase Dimming (120Vac only)	Cut-out Measurements: 142mm / 5 9/16" x 42mm / 1 5/8"
Lamp Type: LED (Zhaga Standard) Input Wattage (W): 14.3 Total Output Wattage (W): 13.3 Dimming: Tri-Mode (Non-Dimming and Phase Dimming (120Vac only)	Upon Request: Unique Ceiling Thickness
Input Wattage (W): 14.3 Total Output Wattage (W): 13.3 Dimming: Tri-Mode (Non-Dimming and Phase Dimming (120Vac only)	ELECTRICAL
Total Output Wattage (W): 13.3 Dimming: Tri-Mode (Non-Dimming and Phase Dimming (120Vac only)	Lamp Type: LED (Zhaga Standard)
Dimming: Tri-Mode (Non-Dimming and Phase Dimming (120Vac only)	Input Wattage (W): 14.3
	Total Output Wattage (W): 13.3

and 0-10V Dimming)
Driver Included: No
Driver Location: Recessed Housing
Driver Type: Constant Current - Universal
Driver Class: Class 2
Housing: See components
Input Voltage (V): 120 - 277
Constant Current (MA): 1050

LED

Number of LEDs: 4
Color Temperature (°K): 2700 / 3000 / 3500 / 4000
Max. Delivered Lumen (lm): 750 / 850 / 862 / 880
CRI: >90 CRI
Lamp Life (hrs): 50000
Upon Request: Special Color Temperature
OPTICAL
Reflector°: 8 / 18 / 34
Upon Request: Special Beam Angles


RATINGS AND CERTIFICATIONS

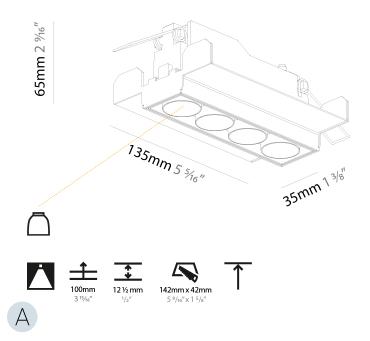
Certified By: CSA Certified to UL and CSA Standards IP rating: IP20

Zaneen Group Inc. @ 2024, T 1800-388-3382, F 416-247-9319, www.zaneen.com

Available for International specifications by adding 'INT' at the end of the existing Model #. For assistance on 'custom' specifications, contact zteam@zaneen.com. In a constant effort to supply the best product, we reserve the right to change specifications or materials without notice. The most recent specification sheets are found at zaneen.com

PROJECT			
ТҮРЕ			
SPECIFIER			
QUANTITY			
DATE			



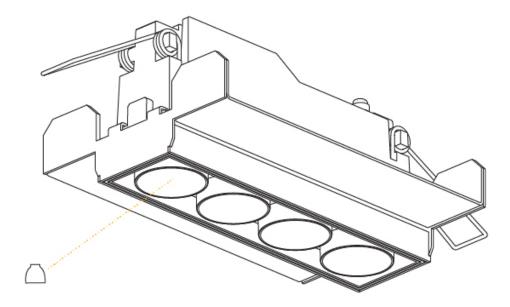


Page 3/6

MAGIQ 4 CELL TRIMLESS

A35498-

PROJECT			
ТҮРЕ			
SPECIFIER			
QUANTITY			
DATE			



Zaneen Group Inc. © 2024, T 1800-388-3382, F 416-247-9319, www.zaneen.com

Available for International specifications by adding 'INT' at the end of the existing Model #. For assistance on 'custom' specifications, contact zteam@zaneen.com. In a constant effort to supply the best product, we reserve the right to change specifications or materials without notice. The most recent specification sheets are found at zaneen.com

Д



MAGIQ

Fixture Finish

PROJECT	

ТҮРЕ		
SPECIFIER		
QUANTITY		
DATE		

Sparkling Silver - 01 (SSR)	Black Velvet - 02 (BKV)	Crystal White - 03 (CWI)	Creamy - 04 (CRY)	Hampton Bay - 05 (HAB)	Lagoon - 06 (LAG)
Urban Forest - 07 (UFT)	In the Army - 08 (ITA)	Rusty Angel - 09 (RUA)	Rusty Rush - 10 (RUR)	Milk and Chocolate - 11 (MIC)	Fade to Gray - 12 (FTG)
Mysterious Gray - 13 (MYG)	Twilight - 14 (TWT)	Lost Dream - 15 (LOD)	Purple Sky - 16 (PUS)	Fresh Oh - 17 (FRO)	Funky P 18 (FUP)
Kissing Aphrodite - 19 (KIA)	Poseidon's Paradise - 20 (POP)	Blue Sky - 21 (BLS)	Spring Green - 22 (SPG)	Mellow Yellow - 23 (MEY)	Golden Heart - 24 (GOH)
Gun Metal - 25 (GUM)	Champagne Cream - 26 (CHC)	Copper Mine - 27 (COM)	Ancient Bronze - 28 (ABZ)	Jazz Gold - 29 (JAG)	Olive Breeze - 30 (OBR)
Moonlight Silver - 31 (MOS)	Rosewood Red - 32 (ROR)	Black - BLK (BLK)	White - WHI (WHI)		

Holder Finish

White - WHI (WHI)



Digital: Not all screens are calibrated the same, and therefore, colors will appear differently between screens. Physical: When texture is involved, there will be variations in color, character and tone within a product series and between product families.

Gun Metal: No Gun Metal finish is alike. It combines a mixture of transparent and black color particles which ensures a highly individual effect and no luminaire being identical. Champagne Cream, Copper Mine, Ancient Bronze + Jazz Gold: These finishes have slight fading from specific powder coating production. Each luminaire will slightly vary.

Available for International specifications by adding 'INT' at the end of the existing Model #. For assistance on 'custom' specifications, contact zteam@zaneen.com. In a constant effort to supply the best product, we reserve the right to change specifications or materials without notice. The most recent specification sheets are found at zaneen.com

MAGIQ

PROJECT

TYPE

SPECIFIER QUANTITY

DATE

LEGEND

↓	_ floor-mounted		pivotable	\circledast	special LED (upon request) RGB, RGBW, tunable, gold+, meat+, art+, fashion+	
フ	wall and ceiling: recessed and surface mounted	3	rotating	0	warm dim / natural dimming LED	
Î	ceiling-mounted and wall-mounted	Œ	illuminate tilted	Ø	rechargeable battery powered	
\rightarrow	wall-mounted	T	color of suspension cable	1111 1140	fixture with natural vivid LED (upon request)	
Y	omni-directional light distribution	↓	length of suspension cable	CRI	color rendering index	
À	direct light distribution	\Box	reflector degree selection	°К	color temperature	
	direct/indirect light distribution	s s	super spot	LM	lumen (luminous flux)	
Y	indirect light distribution	Å	lens	₩.	efficacy (lumens per watt)	
	asymmetric light distribution	8	lens pack	UGR	Unified Glare Rating (UGR) range from 5-40	
Ä	aura light distribution	0	shine ring	3	marine grade (AISI 316 stainless steel)	
R	round wall or ceiling cut-out	\odot	integrated shine ring with diffuser	٢	walk on	
5	square wall or ceiling cut-out	Ó	free individual colors 01-29	۲	drive on	
d d	the supplied jig specifies the cutout dimensions	Ĩ	individual colors: 00 (free of charge), 01-25 (extra charge)	B SC	Dark Sky Compliance	
(++) M++	minimum distance (meters) lamp - object	۲	luminaire part to be colored (F1)	Ġ	Americans with Disabilities Act (less than 4" off the wall located between 27"-84" from floor)	
£	recessed depth		luminaire part to be colored (F2)		lamp protected against explosion	
1	ceiling thickness in mm		luminaire part to be colored (F3)		blown glass using traditional methods by master glass blower	
	ceiling thickness selection		luminaire part to be colored (F4)	(ه)	acoustic material	
	dimmable DP (phase), DV (0-10V), DD (dali), DS (step-dim)		luminaire part to be colored (F5)		protection class l, protection insulation	
~	included or excluded LED driver/transformer/ control gear		color of 3-circuit adaptor		protection class II, protection insulation	
স	separately switchable	\odot	indirect diffuser		ETL Certified to UL and CSA Standards	
シリ	sensor	D	direct diffuser	c (H) us	UL Certified to UL and CSA Standards	
	remote control	$\boldsymbol{\textcircled{O}}$	ball-proof (upon request)	SP.	CSA Certified to UL and CSA Standards	
ו	available upon request	U	accessory	2	Certified for North American Standards	

IP RATING

IP20	protected against ingress of solid bodies greater than 12.5mm (finger)
IP33	protected against ingress of solid bodies greater than 2.5mm protected against sprays of water up to 60 degrees from the vertical (rain)
IP40	protected against ingress of solid bodies greater than 1mm (wire) no protection against the ingress of moisture
IP43	protected against ingress of solid bodies greater than 1mm (wire) protected against sprays of water up to 60 degrees from the vertical (rain)
IP44	protected against ingress of solid bodies greater than 1mm (wire) protected against water splashed from all directions
IP54	protected against limited ingress of dust (wet rooms/covered outdoor areas) protected against water splashed from all directions
1965	protected against ingress of dust protected against jets of water
IP66	protected against ingress of dust protected against powerful jets of water or heavy seas
IP67	protected against ingress of dust protected against immersion of water between 15cm - 1m for 30 minutes
IP68	protected against ingress of dust protected against immersion of water under pressure for long periods

IK RATING

КОТ	protected against 0.14 joules impact (equivalent to 0.25kg mass dropped from 56mm above the surface)
IK02	protected against 0.2 joules impact (equivalent to 0.25kg mass dropped from 80mm above the surface)
КОЗ	protected against 0.35 joules impact (equivalent to 0.25kg mass dropped from 140mm above the surface)
КО4	protected against 0.5 joules impact (equivalent to 0.25kg mass dropped from 200mm above the surface)
КО5	protected against 0.7 joules impact (equivalent to 0.25kg mass dropped from 280mm above the surface)
KOS	protected against 1 joules impact (equivalent to 0.25kg mass dropped from 400mm above the surface)
КОТ	protected against 2 joules impact (equivalent to 0.5kg mass dropped from 400mm above the surface)
КОВ	protected against 5 joules impact (equivalent to 1.7kg mass dropped from 300mm above the surface)
КО9	protected against 10 joules impact (equivalent to 5.0kg mass dropped from 200mm above the surface)
IK10	protected against 20 joules impact (equivalent to 5.0kg mass dropped from 400mm above the surface)